#### **VENTED LOOPS**

Installing one of our vented loops will ensure that fluids will not siphon from tank to tank. Vented Loops are commonly used in the marine toilet system and engine cooling system. The simple valve system incorporated in the top of the loop allows air to enter the line when not in use, yet effectively seals as water or other fluid passes through. Molded in Marelon®, neither vent nor loop will corrode. The duckbill one way valve is designed to seal properly if particulate matter is present in fluids. The new MF846 vent barb assembly option can be used in lieu of the standard MF841 cap/duckbill. This option allows venting to the outside of the hull via a 1/4" hose.



		Barb		
Part No.	Model No.	Size	Height	Width
903000	MF 840	1-1/2"	5-1/4"	7-3/4"
903001	MF 842	3/4"	4-1/2"	3-3/4"
903002	MF 841	Vent Cap	Assembly	
903003	MF 843	5/8"	4-1/2"	4"
903004	MF 846	Vent Barl	oAssembly	
903007	MF 844	1"	7"	9"
903008	MF 845	1/2"	5-1/4"	4-1/4"
903009	MF 847	1-1/8"	7"	9"



Part No.	Model No.	Barb Size
902000	MF 852	1-1/2″
902001	MF 853	1″
902006	'Y'-Valve Pa	rts Kit (fits all sizes)
902007	MF 854	3/4″
902008	MF 855	1-1/8″

#### MARELON COMPARISON CHART

	U.V. Degredation	Corrosion Resistance	Abrasion Resistance	Tensil Strength**	Flexural Modulus***	ABYC * Requirement	U.L. * Requirement	Total Score	
MARELON	10	10	10	27,000psi 10	1,300,000mPa 10	10	10	60	
BRONZE	10	4	10	35,000psi 10	15,000,000mPa 10	10	10	54	
BRASS	10	0	10	45,000psi 10	11,000,00mPa 10	0	0	40	
NYLON 101	6	10	5	12,000psi 10	410,000mPa 4	0	0	35	
POLYPROPYLENE	8	10	7	4150psi 2	75,000mPa 2	0	0	29	
ACETAL	5	10	6	10,000psi 5	450,000mPa 5	0	0	31	
PVC	3	10	2	5015psi 3	434,000mPa 3	0	0	21	

Marelon® is a registered trademark of Forespar Products Corp.

\* Minimum physical properties required for approval are:

Tensil strength 10,900psi 75mPa

. Flexural modulus 500,000psi 3480mPa

\*\* Value by test to ASTM D638 (American Society of Testing & Materials) \*\*\* Value by test to ASTM D790 (American Society of Testing & Materials)

Seacock

Model No.

MF 849 1/2

MF 849 3/4

MF 849 1-1/2 1-1/2"

Part No.

904009

904010

904011

**TYPICAL SEACOCK** 

**INSTALLATION** 

Thread

Size

1/2"

3/4"

Heiah

8'

Base

3"

3"

6"


Height w/Handle

5"

**MARELON**<sup>®</sup> is the marine-grade polymer plumbing system

#### **TAILPIPES / HOSE CONNECTORS**

Our Tailpipes are also made from high-strength composite polymer Marelon® Perfect choice for joining hose lines to Forespar® Ball Valves and Seacocks.



Part No.	Model No.	Thread Size	Tailpipe Dia.	A	В	С
905006	CF 252 1/2	1/2"	5/8"	1"	1″	2-1/4"
905007	CF 252 3/4	3/4"	3/4"	1″	1"	2-3/8"
905008	CF 252 1	1"	1"	1-1/2"	1-1/16"	2-7/8"
905009	CF 252 1-1/4	1-1/4"	1-1/4"	1-5/8"	1-1/4"	3-1/4"
905010	CF 252 1-1/2	1-1/2"	1-7/16"	1-7/16"	1-1/8"	2-5/8"
905011	CF 252 2	2"	2"	1-11/16"	1-1/4"	3-1/4"

#### **THREADS**

SERIES SIZ

```
250
```

251

253

Marelon<sup>®</sup> plumbing fittings have NPT parallel threads. The threads can be sealed with Teflon® tape or plumber's dope. Marelon® can be used with any marine grade sealant or bedding compound, using the same techniques as with bronze fittings. Bronze and Marelon® fittings can be fitted together. Caution not to cross thread.

#### **TEMPERATURE RANGE**

Marelon® has an excellent operating temperature range from -40° to +176° Fahrenheit.

#### MAINTENANCE

Maintenance is simple. Simply activate the valves on a regular basis and lubricate with winch grease, Lanacote<sup>®</sup>, or water pump grease twice a year. Marelon® is UV stabilized and will not deteriorate in sunlight.

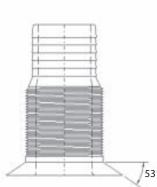
- 254
- **CORROSION RESISTANT**
- **HIGH STRENGTH**
- **EXCEEDS MARINE UL/ABYC**

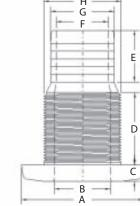
### Check our website at www.forespar.com

## **CHOICE OF THE WORLD'S TOP BUILDERS**



					-	1.	Α	
ZE A	В	C	D	E	F	G	Н	
1/2"	2.375	.430	.335	2.000	N/A	N/A	N/A	.810
3/4"	2.430	.665	.320	2.250	N/A	N/A	N/A	1.015
1"	2.835	.875	.320	2.375	N/A	N/A	N/A	1.285
1-1/4"	2.820	1.115	.325	3.000	N/A	N/A	N/A	1.635
1-1/2"	2.810	1.380	.320	3.000	N/A	N/A	N/A	1.850
1/2"	1.500	.448	.256	2.125	N/A	N/A	N/A	.810
3/4"	2.084	.690	.335	3.093	N/A	N/A	N/A	1.028
1"	2.345	.880	.288	2.400	N/A	N/A	N/A	1.282
1-1/4"	2.650	1.110	.345	2.950	N/A	N/A	N/A	1.615
1-1/2"	2.940	1.360	.345	2.950	N/A	N/A	N/A	1.850
1/2"	1.506	.505	.265	1.490	.975	.439	.657	.812
3/4"	2.100	.670	.325	1.677	1.028	.535	.770	1.015
1"	2.350	.958	.295	1.695	1.085	.797	1.015	1.280
1-1/4"	2.675	1.194	.327	1.818	1.280	1.021	1.273	1.615
1-1/2"	2.933	1.350	.345	1.875	1.280	1.258	1.530	1.850
2"	3.511	1.842	.375	1.875	1.350	1.610	2.018	2.320
1-1/4"	2.805	1.164	.316	1.500	1.280	.945	1.260	1.615
1-1/2"	2.805	1.406	.316	1.500	1.280	1.115	1.475	1.850
2"	3.525	1.672	.325	1.500	1.300	1.480	2.018	2.320





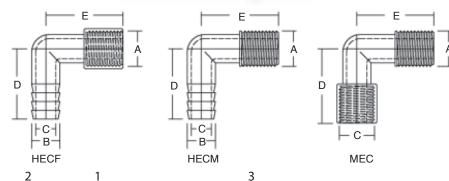


THRU-HULL CONNECTORS

#### **ELBOWS**

Molded from high-strength Marelon®. Dimension 'A' indicates pipe thread size.





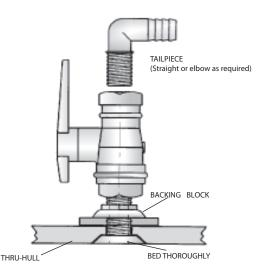
	Part No.	Model No.	Α	В	С	D	Ε
1	901000 901001 901002 901003 901004 901005	HECM 8 HECM 12 HECM 16 HECM 20 HECM 24 HECM 32	1/2" 3/4" 1" 1-1/4" 1-1/2" 2"	5/8" 3/4" 1" 1-1/4" 1-1/2" 2"	7/16" 1/2" 5/8" 7/8" 1-1/16" 1-1/2"	2" 2-1/8" 2-1/2" 2-3/4" 3-1/4" 3-5/8"	1-1/2" 1-5/8" 1-7/8" 2-5/16" 2-3/4" 3-1/4"
2	901006 901007 901008 901009 901010 901011 920207 920336	HECF 8 HECF 12 HECF 16 HECF 20 HECF 24 HECF 32 MEC 8 MEC 12	1/2" 3/4" 1" 1-1/4" 1-1/2" 2" 1/2" 3/4"	5/8" 3/4" 1" 1-1/4" 1-1/2" 2"	7/16" 9/16" 5/8" 7/8" 1-1/8" 1-9/16" 1/2" 3/4"	2" 2-3/16" 2-1/2" 2-3/4" 3-1/8" 3-5/8" 1-5/16" 1-5/8"	1-5/8" 1-3/4" 1-7/8" 2-1/2" 2-3/4" 3-1/4" 1-7/16" 1-5/8"

#### **FEMALE THREADED BARBED HOSE FITTING**

This fitting is also made of high strength composite polymer Marelon®

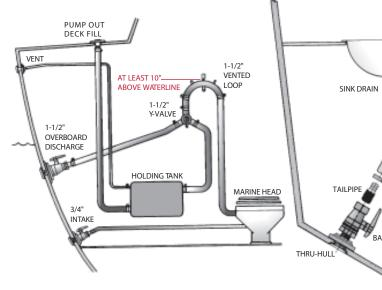


Part No. Model No. 901014 1/2" FPT to 1/2" HOSE BARB 901015 3/4" FPT to 3/4" HOSE BARB 905012 1-1/2" FPT to 3/4" HOSE BARB *905013* 1-1/2" FPT to 1" HOSE BARB 905015 1-1/2" FPT to 1-1/8" HOSE BARB 905014 1-1/2" FPT to 1-1/2" HOSE BARB



Part No.	Model No.	Thread Size	Body Dia.	Body Length	<i>Length w/Handle</i>
905100	MF 850 1/2"	1/2"	1-7/8"	3"	4"
905101	MF 850 3/4"	3/4"	1-7/8"	3"	4"
905102	MF 850 1 "	1″	2-3/4"	4-3/4"	5-1/2"
905103	MF 850 1"-1/4"	1-1/4"	2-3/4"	4-7/8"	5-3/4""
905104	MF 850 1"-1/2"	1-1/2"	3-1/2"	5"	7-1/2"
905105	MF 850 2 "	2"	4-1/4"	5-7/8"	8"

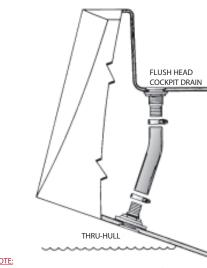
#### **TYPICAL HEAD** INSTALLATION



#### SINK DRAIN INSTALLATION

SINK

BALL-VALVE



**COCKPIT DRAIN** 

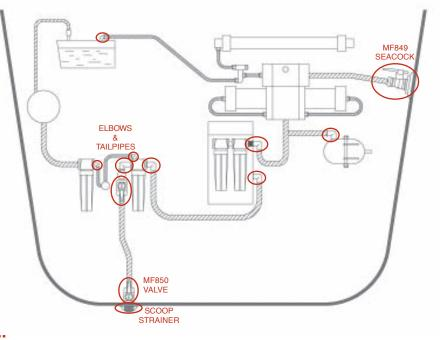
**INSTALLATION** 

IF A THRU-HULL IS TO BE INST ALLED LESS THAN 6" ABOVE WATERLINE, A BALL-V ALVE OR SEACOCK MUST ALSO BE USED.

#### WATER STRAINER **REDUCERS/ADAPTERS**



Part No.	Model No.	Thread
901045	FTC 8	1/2" female
901046	FTC 12	3/4″ female
901042	FTC 16	1" female
901044	FTC 20	1-1/4″ female
901043	FTC 24	1-1/2″ female
901041	FTC 32	2" female
901040	MTC 12-8	3/4"–1/2" male
901050	MTC 12-12	3/4"–3/4" male
901051	MTC 16-12	1"–3/4" male
901047	MTC 24-16	1-1/2″–1″ male
901048	MTC 24-20	1-1/2″–1-1/4″ male
901049	MTC 24-24	1-1/2"–1-1/2" male
910062	RB 24-16	1-1/2" male- 1" female
910063	RB 24-12	1-1/2"male –3/4" female



#### MARELON<sup>®</sup> IS...

Marelon<sup>®</sup> is the only synthetic material to be approved by the Marine U.L. Underwriters Laboratories) for use below the waterline and has passed the same stringent tests as bronze. It exceeds the ISO standards and is approved by the A.B.Y.C. (American Boat and Yacht Council). Marelon<sup>®</sup> plumbing systems are corrosion and electrolysis resistant and will not freeze or become brittle with age or temperature extremes. Marelon<sup>®</sup> is the choice of top quality boat builders worldwide.

# **Ask for Marelon**

#### WATER STRAINER

This water strainer is made of Marelon® (same material as our valves). It features a new universal mounting bracket and clear polycarbonate lid for ready inspection. The stainless steel strainer basket can be easily removed for cleaning. Intake and exit ports are 1-1/2" ANP threads standard. Reducers for 3/4" I.D. hose are available separately. Diameter: 6.3" Height: 6.1". The flow rate is 40 GPM with 1-1/2" ports.

The new mounting bracket allows the strainer exit port to be positioned in the proper direction by simply loosening the bracket clamp and rotating the entire housing. This will allow the OEM or aftermarket customer greater flexibility in installation.



Part No.	Model No./Description
906066	MF 810 Water Strainer
906067	MF 811 Gasket Set
906065	s/s Basket only
920178	Cover only

